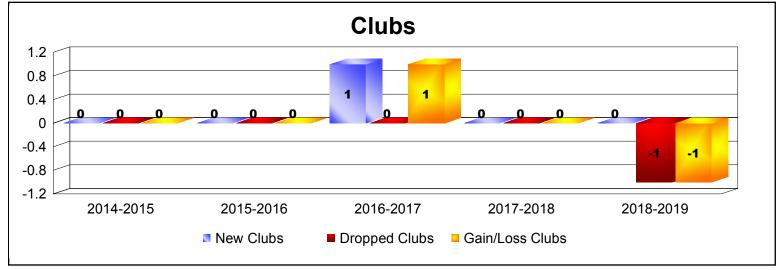
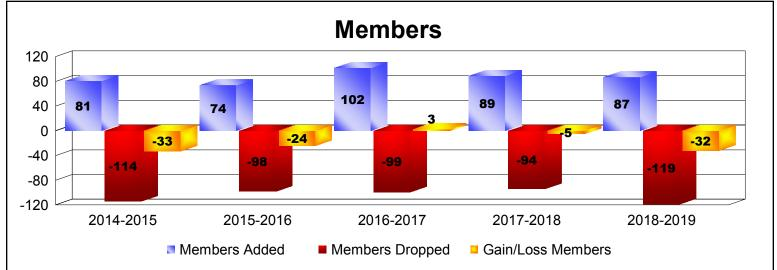
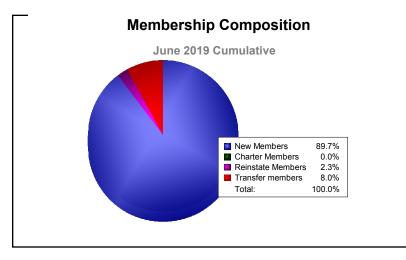
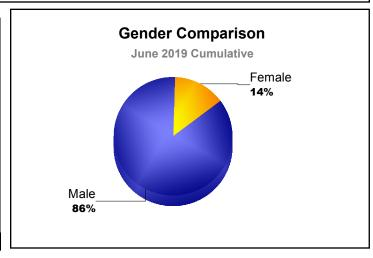
District 1110S As of June 2019 Cumulative

Year	New Clubs	Dropped Clubs	Gain/ Loss Clubs	New Members	Charter Members	Reinstate Members	Transfer Members	Total Member Added	Total Members Dropped	Gain/ Loss Members
2014-2015	0	0	0	72	0	3	6	81	-114	-33
2015-2016	0	0	0	65	0	3	6	74	-98	-24
2016-2017	1	0	1	73	22	1	6	102	-99	3
2017-2018	0	0	0	78	0	3	8	89	-94	-5
2018-2019	0	-1	-1	78	0	2	7	87	-119	-32
Average	0	0	0	73	4	2	7	87	-105	-18









MBR0065 Page 1 of 1 10/3/2019 3:08:21PM